Providing Continuity of Care for Chronic Diseases After Natural Disasters: A Resource Allocation Model for Public Health Preparedness in Texas

Eduardo Pérez PhD

Industrial Engineering - Ingram School of Engineering


PROBLEM STATEMENT

- Population groups with debilitating chronic, noncommunicable diseases (NCDs) are among those at risk after natural disasters
- heart disease, cancer, chronic respiratory disease, and diabetes
- · A critical problem in the resulting health crisis was "the inability of the displaced population to manage their chronic diseases" (Greenough & Kirsch, 2005).
- The Center for Disease Control and Prevention (CDC) reported that chronic NCDs accounted for five of the six most reported conditions after Hurricane Katrina (Mensah et al., 2005).
- The number of individuals with 1 or more chronic illness diagnoses in Houston shelters after Hurricane Katrina was 41% (Brodie, Weltzien, Altman, Blendon, & Benson, 2006).
- More than 45% of evacuees did not bring their daily medications with them, and so more than two thirds of all medications provided during the response were for the treatment of chronic diseases (Jhung et al., 2007).

TEXAS STATE UNIVERSITY

R01 - Interventions

- · There are multiple challenges to improve the management of chronic NDCs during disasters.
- Horn and Kirsch (2018) identify the following as high priorities:
- Reducing demand
- Personal preparedness: providers and insurers assist
- Improved informatics and availability of health records



R02- MODELS • We obtained nationally representative data from the Behavioral Risk Factor Surveillance System (BRFSS) (Centers for Disease Control and Prevention (CDC) 2014a)

TEXAS STATE UNIVERSITY

TEXAS STATE UNIVERSITY

OPPORTUNITY

- Observed trend: Increasing disaster frequency and severity and an increasing prevalence of NCDs and disabilities.
- · Struggling to anticipate and actualize prevention of the morbidity and mortality of NCDs in disaster preparedness and response will prove increasingly costly.



Fig.1 Victims Hurricane Katrina being given shelter -Astrodome

TEXAS STATE UNIVERSITY

R01 - Interventions

- . Increasing capacity
- Access after disaster: Better access to pharmaceuticals, medical goods, and medical records after the disaster
- Standardized treatment plans: protocols, decision charts, and data collection forms to document health needs and resources.
- Training modules: training modules for first responder and health care professionals
- Shelter capacity: expanding special-needs shelter capacity, resources, and budget allocation to prevent those with chronic NCDs from decompensating in the aftermath of a disaster.



TEXAS STATE

UNIVERSITY

TEXAS STATE

UNIVERSITY



Houston Convention Center

R02- MODELS

Benefits of current model:

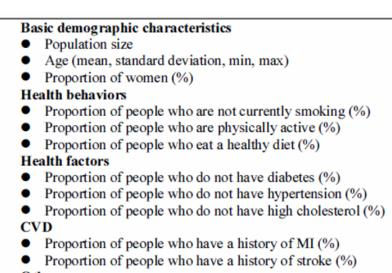
- Forecast the impact of interventions for a predetermined amount of time
- Allows for planning for resource needs and allocation based on the population impacted by the natural hazard
- Provide an evaluation tool for trade-off analysis given limited resources

GOALS AND OBJECTIVES

- RO1: Identify key interventions essential for public health preparedness when facing a natural disaster in Texas through interviews with health and social service providers and literature review. [completed]
- RO2: Test and validate an existing agent-based simulation model that will be used to assess the impact of system interventions on chronic NCDs health outcomes after a natural disaster (Pérez, Li, & Pagán, 2021). [completed]
- RO3: Evaluate health simulated outcomes resulting from implementing selected interventions in the agent-based model. The model is designed to help policy-makers assess and compare different intervention programs targeting chronic NCDs prevention for the population of their interest. [on-going]
- **RO4:** Propose and recommend the best interventions for caring for Texans after natural disasters.

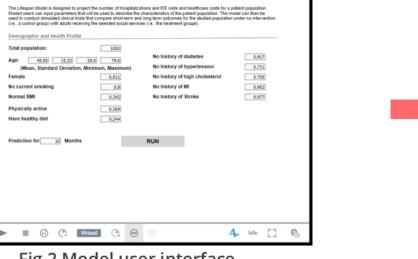
R02- MODELS

• Our model also provides an interface that allows users to define

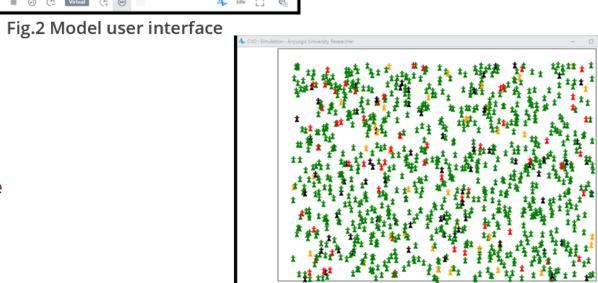


Simulation time horizon (years)

- After the initial population is generated, users can easily track and visualize population health outcomes and mortality over a given period of time.
- Then users can compare the effectiveness of different interventions on the population of their interest.



Female
No current smoking
Normal BMI
Physically active
Have healthy diet



■ ② ② Virtual ③ ↔

TEXAS STATE UNIVERSITY

Fig.3 Model animation

Acknowledgments







MEMBER THE TEXAS STATE UNIVERSITY SYSTEM

TEXAS STATE UNIVERSITY